CADEF™C2 STATIONARY 200-15







ELECTRIC MOTOR 5.5KW 3 PHASE







HERO INNOVATIONS



Stainless Steel Exoskeleton



JWPP™

Jetwave Italian Premium Pump



Delayed Timer Stop

APPLICATIONS



Food & Beverage Cleaning



Transportation & Logistics



Agriculturist



Construction & Mining





STANDOUT FEATURES



JW® Enhanced Italian triplex plunger pump running at 1450RPM delivers more performance and longer life.



Maintenance free low speed, electric motor, air cooled and protected with thermal cut-out.



Jetwave Safety System™ (JSS) thermal and safety valve to prevent overheating in excessive bypass and over pressurisation.



Zero line pressure brass adjustable unloader valve.



Quality assured voltage electrical control box for increased protection against dust and water ingress.



DTS™ Delayed Timer Stop electronic control for overall unit protection.



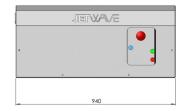


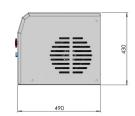












TECHNICAL DATA 0:00	CADEL G2 STATIONARY 200-15		
Product Code	CW200-15ELCP24TSWM		
Pressure / Flow Rate	3000 (200 BAR) / 15 L/PM		
Max Water Inlet Temp	60°C		
Class (ASNZS: 4223)	A (3,000 Bar/Litres)		
Usage Frequency	Industrial - 6 - 8 Hours Daily		
Nozzle Size	045		
Frame Structure	Stainless Steel cover		
MOTOR FEATURES 💍			
Motor / Power	Induction / 5.5kW / 3 Phase / 415v / 50Hz		
Cable Length / Control	8M / Delayed Timer Stop DTS™		
HYDRAULIC FEATURES			
Pump / Head / Pistons	JW® Italian Triplex Plunger / Brass / Ceramic		

	u-u
Pump / Head / Pistons	JW® Italian Triplex Plunger / Brass / Ceramic
Motor Pump Coupling / Pump RPM	Soft Coupling Drive / 1450RPM
Unloader Valve	Independent (Zero) - Adjustable
Safety Valve	Yes
Detergent Injector	Yes - Downstream low pressure (power boost)

DIMENSIONS & WEIGHT

Machine Dimensions / Weight	No Stand: 490mm(L) x 940mm(W) x 430mm(H) / 120KG
Machine Difficusions / Weight	140 Staria, 17011111(F) X 7 1011111(14) X 10011111(11) / 12010

WARRANTY(S)

Unit / Pump Warranty*	2 Years
Motor Warranty*	2 Years

OPTIONAL ACCESSORIES

OPTIONAL UPGRADES 30m Hose Reel Hour Meter 1060CMPI

30m Hose Reel	1060CMPL	Hour Meter	RQ48024VAC
60m Hose Reel	1067CMPL	Emergency Stop	JWA218
Additional High Pressure Hose	52001	On-Board Bypass Tank	90008-12ROTOCMPL
JW12 Foaming Lance w/1L Tank	JWA221-LS12	Low Level Water Cut Out	JWA217
JW Bypass Pro Foam	PROFOAM	High Temp Upgrade	ADD: HT
Turbo Head w/Lance (300BAR)	JWA160	Stainless Steel Floor Stand	90034STSS
21" Hammerhead - Plastic	JWA-FSC21	Floor Mount 2 x Stacking Stand	JWA-STACKX2
21" Hammerhead - Stainless Steel	JWA-FSC21-5	Floor Mount 4 x Stacking Stand	JWA-STACKX4

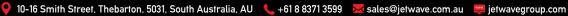
The manufacturer reserves the right to modify design features and technical facts without notice; due to our principals of continuous improvement.

V2.3 04/22









 $^{^{\}star}$ Coverage against defects in material and workmanship (refer to Jetwave's and component partners T&Cs).